

Floor Plan (Hall)

Class signage next to each block

Annex A

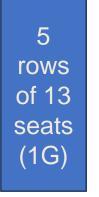
G



Class signage stands

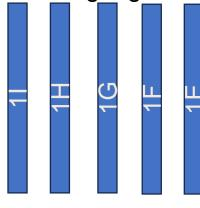










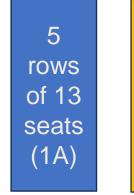


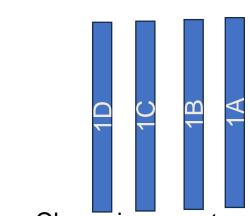












Class signage next to each block

Class signage stands

1A to 1B to use Staircase B2

1C to 1D to use Staircase B3

Strollers







Programme of The Day

- Watching a Video: A Day At Waterway Primary
- Principal's Address Mr Wilbur Wong
- Operational & Admin Matters Mrs Ling, (Vice-Principal)
- Growth & Benefits Mindset Ms Neo Chai Lee, (HOD-CCE)
- Parent Support Group Mr Daniel Seah, (PSG Chairperson)
- Parent Engagement Form Teachers
- Briefing by Student Care Centre



Follow Us On Our Social Media





https://www.facebook.com/waterwayprimaryschool/ https://www.instagram.com/waterway primary/

If you **DO NOT** wish your photo to be shown in our social media, please make sure you have taken a sticker at the entrance of the hall and paste it **visibly** on your clothes.

If you **DO NOT** wish your child's photo to be shown in our social media, please make sure you write your child's name and class on the white sticker provided at the entrance of the half.



Principal's Sharing

What we stand for:

Mission

• To provide a vibrant environment that nurtures young minds and builds upright character

Vision

• A Lifelong Learner, A Gracious Citizen

Values

• Responsibility, Integrity, Self-Discipline, Empathy (RISE)



Shifts in education:

- Recent changes in the MOE stance towards assessment.
- Change of PSLE Scoring system in 2021
- Subject based Banding in secondary school
- Lifelong Learning



Our response:

- Recent changes in the MOE stance towards assessment.
- Change of PSLE Scoring system in 2021
- Subject based Banding in secondary school
- Lifelong Learning



Our key programs:







APPLIED LEARNING PROGRAM (ALP) – INNOVATION & MAKER EDUCATION

LIFELONG LEARNING PROGRAM (LLP) – EMPOWERING LEADERS, CULTIVATING LEADERS (EVOCL)

GROWTH & BENEFIT MINDSET



School Culture:



Culture of Excellence



Culture of Care

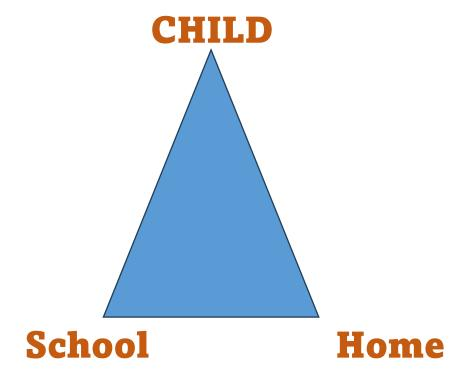


Working in Partnership:

Communication

Parent Support Group

Establishing a community







Sharing Outline

- Introduction to Primary School
- School Operations

- Communications and Engagement
- Being Ready for School



OVERVIEW

1 What Is It Like in Primary School?



2 Transition to Primary 1

3 School-Home Partnership

WHAT IS IT LIKE IN PRIMARY SCHOOL?

Laying a strong foundation

Nurturing well-rounded individuals and passionate lifelong learners

 Providing learning opportunities that recognise their strengths and develop their full potential

Preparing our children for the future

TRANSITION TO PRIMARY 1

When your child enters primary school, they will experience:



HOW CAN I PREPARE MY CHILD FOR PRIMARY 1?


In primary school, your child will be equipped with skills to:

- Adjust to a larger learning environment
- Interact with more peers and teachers
- Adapt to longer school hours
- Become more independent and responsible

HOW CAN I SUPPORT MY CHILD THROUGH THE TRANSITION?

- **Support** your child and encourage them to overcome challenges with you
- Affirm your child by recognising small successes and praising their efforts
- Familiarise your child by easing them into new routines and sharing with them your experiences in primary school
- **Empathise** and acknowledge your child's feelings





WHAT DOES MY CHILD NEED AT PRIMARY 1?

- Every child develops at a different pace
- Some children learn things earlier, others need more time
- Allowing them to learn at their own pace helps them enjoy the learning process
- Some skills that parents can develop are:
 - Relating to others
 - Developing good habits
 - Nurturing positive learning attitudes





Have I PREPARED MYSELF for my child to enter P1?





Fears & Anxieties

Personal **Experiences**

Mindset & Expectations





We Take Care of Your Child

Caring and Enabling Environment and Culture

- Variety of Learning Experiences
- Safe space to learn and to 'fail'



We Take Care of Your Child

Caring and Enabling Environment and Culture

Variety of Learning Experiences Strong Student Development Team

- PositiveDiscipline
- EducativeApproach



We Take Care of Your Child

Caring and Enabling Environment and Culture

- Variety of Learning Experiences
- Safe space to learn and to 'fail'

Strong Student
Development
Team

- PositiveDiscipline
- EducativeApproach

Experienced Staff with a Strong Passion to Nurture Children

- Structures and Routines
- Important Social& Core Skills egCommunication

In
Routines &
Structures

Clarity
Of
Expectations

Collaboration
With
Teachers



SCHOOL-HOME PARTNERSHIP

2 Developing your child



3 Building partnership with the school

PARENTS GATEWAY RESOURCES

Let's get started

We'll be retrieving your child's information



Schools may access the video via:

https://youtu.be/PCM5o8jAncc



Schools may access the video via:

https://youtu.be/tW9iwyuoyOo



PARENT SUPPORT GROUP

Join the Parent Support Group (PSG)!

- The PSG consists of a group of dedicated parents who partner the school to support fellow parents in nurturing their children
- It is a platform for parents to network, share, learn and support each other in this parenting journey
- Some of the initiatives of the PSG include:
 - Parenting Workshops
 - Career Talks for P5 and P6 students

Your child's Form Teacher will share more details on:

- 1) Arrival and Dismissal Timings
- 2) Arrival and Dismissal Protocols (Bus vs SCC vs Caregiver Pick up)
- 3) Protocols to note when driving in vs walking in to school compound
- 4) Recess and snack breaks
- 5) Day 1 (2 Jan 2024) what to expect and the programme



Communications and Engagement

- Via Parents' Gateway download the app
- Student's Handbook
- Each teacher has own approach
- Refer to Orientation Booklet for key details
- Share all key information about your child allergies, needs, changes to home dynamics, address, caregiver and dismissal plans as soon as you know



For feedback and Comments

Year Head of Level (Primary 1) Mrs Shrlinda Lee

See_Shu_lan_shrlinda@moe.edu.sg





TO LEARN TO LEAD TO SERVE

Waterway Primary School Every child a learner and a giver

By: Ms Neo Chai Lee, HOD CCE

Sharing Outline

- 1. Introduction to Growth and Benefit Mindset
- 2. How Mindsets Affect the Learner
- 3. What Your Child Can Look Forward to @WAPS
- 4. How You Can Play a Part in Cultivating a Growth Mindset in Your Child



Introduction to Growth and Benefit Mindset

"Failure is an opportunity to grow"

GROWTH

MINDSET

"I can learn to do anything I want"

"Challenges help me to grow"

"My effort and attitude determine my abilities"

"Feedback is constructive"

"I am inspired by the success of others"

"I like to try new things"

- Term coined by Dr Carol Dweck
- The belief that a person's abilities and intelligence can be developed through dedication and hard work.





Research has shown that there is a positive correlation between students with growth mindset and higher achievement gains.



Introduction to Growth and Benefit Mindset

"Failure is an opportunity to grow"

GROWTH MINDSET

"I can learn to do anything I want"

"Challenges help me to grow"

"My effort and attitude determine my abilities"

"Feedback is constructive"

"I am inspired by the success of others"

"I like to try new things"

- Find meaning and purpose in things they do
- Perceive challenges and mistakes as opportunities
- Love for learning and resilience



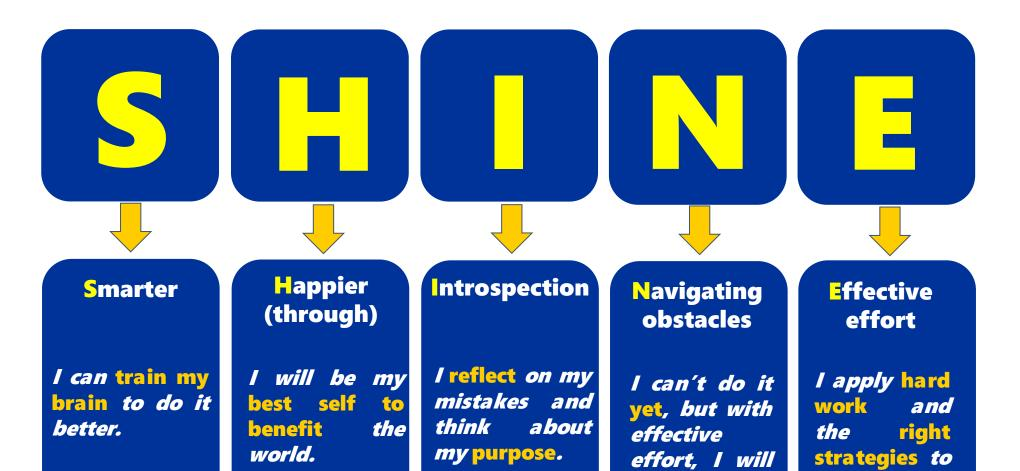
Introduction to Growth and Benefit Mindset



- Takes growth mindset one step further
- Growing to be his best and apply his strengths to benefit others around him
- Meaningful contributions make child happy



At Waterway Primary School, students will





conquer

challenges.

be able to.



How Mindsets Affect Learners?

















Taking on challenges

Accepting feedback & criticism

Perseverance and Focus

Learning from mistakes

"Failure is an opportunity to grow"

GROWTH MINDSET

"I can learn to do anything I want"

"Challenges help me to grow"

"My effort and attitude determine my abilities"

"Feedback is constructive"

"I am inspired by the success of others"

"I like to try new things" "Failure is the limit of my abilities"

FIXED MINDSET

"I'm either good at it or I'm not"
"My abilities are unchanging"

"I don't like "I can either do it, to be challenged" or I can't"

"My potential is predetermined"

"When I'm frustrated, I give up"

> "Feedback and criticism are personal

"I stick to what I know

Taking risks



Taking on challenges



Fixed Mindset

Growth Mindset



- Doesn't want to take on challenges on his/her own.
- Feels that challenges are to be avoided.
- Looks forward to the next challenge
- Makes long range plans for new challenges.



Accepting feedback & criticism



Fixed Mindset





- Feels threatened by feedback and may avoid it altogether.
- Criticism and constructive feedback are seen as a reason to quit.
- Invites and is motivated by feedback and criticism.
- Applies new strategies as a result of feedback.
- Thinks of feedback as being a supportive element in the learning process.



Perseverance and Focus



Fixed Mindset

- Has little persistence on learning goals and task.
- Gives up at the first sign of a struggle.

Growth Mindset

- 'stick to it' and have stamina for the task(s).
- Keeps working confidently until the task is completed.



Taking risks



Fixed Mindset

Growth Mindset

- Does not take risks, and if something is too hard, he/she hands in blank or copied work, if anything at all.
- Not engaged in the process or task.

- Begins tasks confidently
- Risks making errors
- Openly share the work produced.



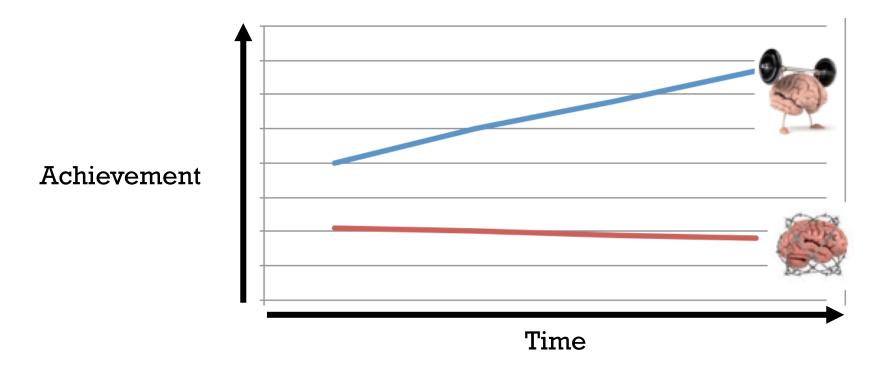


Chart adapted from: https://www.youcubed.org/evidence/believe-brain-operates-differently/

- Students with fixed mindsets are likely to plateau early and achieve less than full potential.
- Students with growth mindsets reach ever higher levels of achievements.










What can your child look forward to?

P1 Growth
Mindset Activity
Book


S.H.I.N.E Read & Reflect **Growth Mindset Videos**







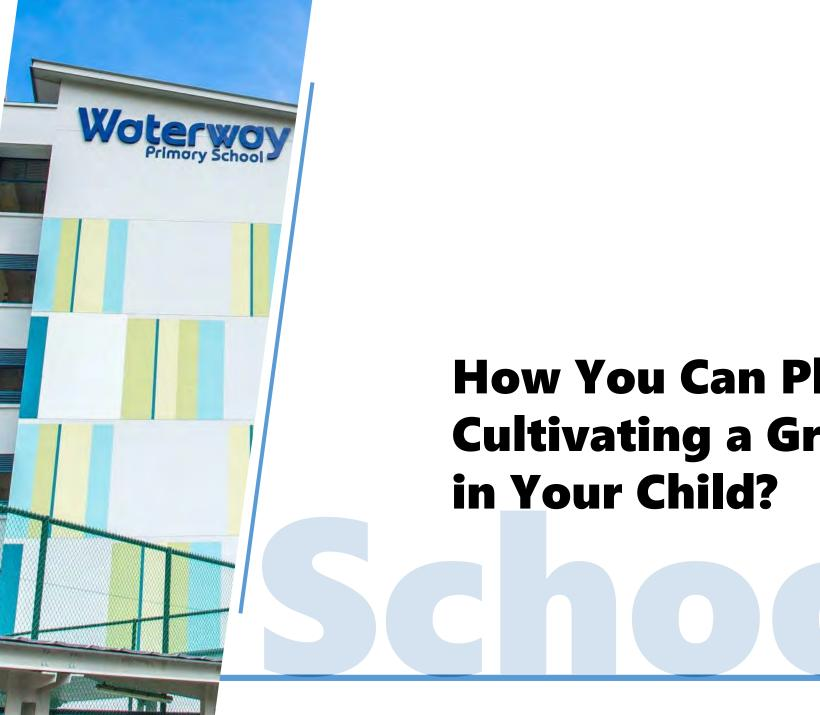













How You Can Play a Part in Cultivating a Growth Mindset



How YOU can play a part in inculcating a Growth Mindset in your child?

- Talk about the brain
 - It is more malleable than we thought
 - Brains physically change with effort, it leads to increased motivation and achievement





How YOU can play a part in inculcating a Growth Mindset in your child?



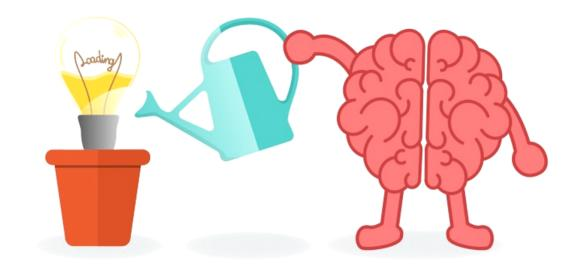
- Talk with your child
 - What did you learn?
 - What did you do that was difficult? How did you overcome it?



How YOU can play a part in inculcating a Growth Mindset in your child?

Model growth mindset

- Speak candidly about mistakes you have made and what you have learned from them
- Trying hard things is what helps us grow





Practise Saying This and Not That

"I can see that you worked so hard on this!"

(It helps your child to understand that you value effort.)

"You are so smart!"

(It makes your child think of intelligence as a fixed quality.)





Practise Saying This and Not That

"That's not right. You do not understand this yet. What strategies can you try to understand it better?"

(Be honest with your child about what he knows and doesn't know. But also explain that you believe in his capacity to improve.)

"That's not right! Are you paying attention in class? It seems like you're not even trying."





Practise Saying This and Not That

"That was really hard.
Your effort has paid off!
Next time you'll be ready
for this kind of
challenge!"

(Reminding your child of how he was able to overcome challenges by putting forth a lot of effort cultivates a growth mindset.)

"That was really hard.
I'm so glad that it's over
and you do not have to do
it again."

(There will always be more challenges and your child should feel that he has the tools for what comes next.)





If parents want to give their children a gift, the best thing they can do is to teach their children to love challenges, be intrigued by mistakes, enjoy effort, and keep on learning. That way, their children don't have to be slaves of praise. They will have a lifelong way to build and repair their own confidence.

- Carol Dweck



AFineParent.Com









Programmes requiring your support (1/2)

Areas	Schedule				
Mass walk / Mass PE	When activities schedule are ready				
Reading – English and Mother Tongue					
Recess Duties	Every day from 9:15 am to 12.10 pm				
MCCAs e.g. Swimsafer					
Subject-based Recess Activities (EL, Math, Science, PAM)	NA/ban activities sobodule are ready				
P1/P2 Integrated Learning Carnival	When activities schedule are ready				
Learning Journeys (LJs)					



Programmes requiring your support (2/2)

Areas	Schedule				
NE Commemorative Events	Term 2: International Friendship Day Term 3: Racial Harmony Day & National Day				
School Celebrations Chinese New Year, Hari Raya Puasa, Dee Teacher's Day, Children's Day					
School events	Term 2: Open House, Term 3: Sports Carnival Term 4: Prize Giving Ceremony, P1 Orientation for 2023 cohort				
Family Matters@ School Seminars	When activities are scheduled				
Good Morning School Sharing	Tuesday to Thursday from 7:20 a.m. to 7:45 a.m.				




















































as a Parent Volunteer



https://go.gov.sg/waps-pv-registration-2024

For more enquiries, please email to waterway.psg@gmail.com

Thank you



Please be part of your child's growing journey



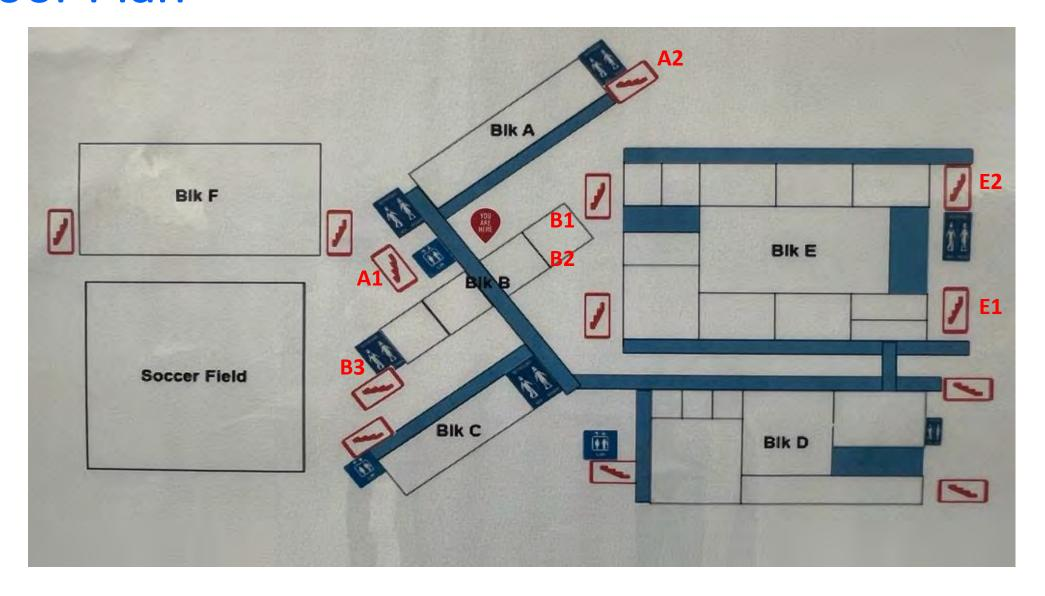


Annex D

Classrooms @ Block A, Level 4 to 6

Level 6		11				
Level 5	Staircase A1	1H	1G	1F	1E	Staircase A2
Level 4		1D	1C	1B	1A	

Floor Plan







Woterwoy
Primory School

Dismissal

1A to 1D – Parents to pick up your children from the hall

1E to 1I – Parents to pick up your children from the canteen

For parents who are sending your children to our Student Care Centre (SCC) next year, please kindly proceed to the all for a short briefing by SCC.



Annex B

Floor Plan (Canteen - Dismissal)

Class signage next to each block

11

1H

1G

1F

1E

Benches (Parents can wait here)

Annex E

Floor Plan (Hall)-Parents to move to classrooms

5 rows of 13 seats (11)

5

rows

5 rows of 13 seats (1H)

5 rows of 13 seats (1G)

5 rows of 13 seats (1F)

5 rows of 13 seats (1E)

5 rows of 13 seats (1B)

5 rows of 13 seats (1A)

1A to 1D

- Use Staircase A2 to level 4

1E to 1H

- Use Staircase B2 to level 5



11

- Use **Staircase** next hall E1 to level 6

Those with stroller to take the lift

Strollers

of 13 seats (Trs)

5 rows rows of 13 of 13 seats seats (1D)(1C)



